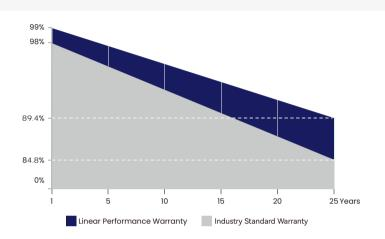



JH-M2MC60 255~275W-G

16.60**% Efficiency**

257 ~ 275 W (157x157 mm Cell) 60 pcs

P-TYPE monofacial Silver Frame









KEY FEATURES HIGHLIGHTS







PRODUCT CERTIFICATIONS



Production process reliability test electro-luminance inspection



AR coating tolerance and lower resistive loss



Excellent Durability resistantto salt mist, ammonia, dust and sand, snail trail.



Reduce BOS cost increase ROI Low temp coefficient (PMax) for higher output



Wide Applications Durability against Extreme Environmental Conditions



Lower Losses Multi Busbar Technologyfor better Light trapping

JH-M2MC60 255~275W-G



| Electrical parameters at Standard Test Conditions (STC*) & Nominal Operating Cell Temperature (NOCT*) | | | | | | | |
|---|---------------|---------------|---------------|---------------|---------------|--|--|
| Module Type | 255W / 185W | 260W / 189W | 265W / 193W | 270W / 197W | 275W / 197W | | |
| Test Environment | STC / NOCT | | |
| Power output tolerances Pmax(W) | (0,+5) | (0,+5) | (0,+5) | (0,+5) | (0,+5) | | |
| Module efficiency(%) | 15.37 | 15.67 | 15.98 | 16.29 | 16.60 | | |
| Voltage at Pmax Vmpp(V) | 30.30 / 27.80 | 30.50 / 28.00 | 30.70 / 28.20 | 30.90 / 28.40 | 31.10 / 28.60 | | |
| Current at Pmax Impp(A) | 8.25 / 6.67 | 8.36 / 6.76 | 8.47 / 6.84 | 8.58 / 6.92 | 8.69 / 7.00 | | |
| Open-circuit voltage Vco(V) | 37.00 / 33.80 | 37.30 / 34.20 | 37.60 / 34.60 | 37.90 / 35.00 | 38.20 / 35.40 | | |
| Short-circuit current Ico(A) | 8.66 / 7.26 | 8.76 / 7.32 | 8.87 / 7.38 | 8.96 / 7.43 | 9.05 / 7.48 | | |

^{*}STC: 1000 W·m-2 irradiance, 25°C cell temperature, AM 1.5 spectrum according to EN 60904-

3.

| GENERAL CHARACTERISTICS | |
|-------------------------|-------------------------|
| Dimensions (L/W/H) | 1640 mm / 992mm / 33 mm |
| Weight | 19 kg |

| PACKAGING SPECIFICATIONS | |
|-------------------------------------|----|
| Number of modules per pallet | 33 |
| Number of pallets per 40' container | 28 |


| THERMAL CHARACTERISTICS | | | | | |
|---|------|------|--------|--|--|
| Nominal operating cell temperature | NOCT | °C | 45 ± 2 | | |
| Temperature coefficient of P _{max} | γ | %/°C | -0.40 | | |
| Temperature coefficient of Voc | β | %/°C | -0.30 | | |
| Temperature coefficient of Isc | α | %/°C | 0.04 | | |

^{*}NOCT: open-circuit module operation temperature at 800 W \cdot m-2 irradiance, 20°C ambient temperature, 1 m · s-1 wind speed.

| OPERATING CONDITIONS | | |
|---|------------------------------|--|
| Max. system voltage | 1500 VDC | |
| Max. series fuse rating* | 20 A | |
| Operating temperature range | - 40°C to 85°C | |
| Max. static load, front (e.g., snow) | 5400 Pa | |
| Max. static load, back (e.g., wind) | 2400 Pa | |
| Max. hailstone impact (diameter/velocity) | 25 mm / 23 m·s ⁻¹ | |

CONSTRUCTION MATERIALS Cell (material / quantity) monocrystalline silicon / 6 x 10 Glass (material / thickness) low-iron tempered glass / 3.2 mm Frame (material) anodized aluminum alloy Junction box (type / protection degree) 3 bypass diodes / ≥ IP68 Cable (length / cross-sectional area) ± 300 mm or customized length / 4 mm²

BACK VIEW (Units: mm)







Warning: Read the Installation and User Manual in it's entirety before handling, installing and operating Solar modules.











NINGBO JING HONG ENERGY TECHNOLOGY CO., LTD. Email: Sales@jhpvtech.com

Web: http://jhpvtech.com

Address: No. 1 Xinsi Road, Xinbei District, Changzhou City, Jiangsu Province, P.R. China



^{*}NOCT: open-circuit module operation temperature at 800 W·m-2 irradiance, 20°C ambient temperature, 1 m·s-1 wind speed.